Keysight U1600 Series Handheld Digital Oscilloscopes

Product discontinuance notice:

The U1401B Calibrator/Meter and all associated options will be discontinued December 1, 2017. The last date this product can be ordered is November 30, 2017.





Introduction

Delivering more functionality and performance with a handheld digital oscilloscope

The Keysight Technologies, Inc. U1600 Series handheld digital oscilloscope has a 4.5-inch LCD color display, which helps to clearly distinguish waveforms between two channels. This U1600 Series provides a high performance troubleshooting and quality assurance tool for technical professionals in the installation, maintenance, service, and automotive industries. The U1600 Series consists of four models: U1602B – 20 MHz oscilloscope and U1604B – 40 MHz oscilloscope. Each model has a real-time sampling rate of up to 200 MSa/s. Users can use the Dual Waveform Math (DWM) and Fast Fourier Transform (FFT) functions (in the U1604B model) to perform quick waveform analyses in both time and frequency domains.

The built-in 6000 resolution count true RMS digital multimeter (DMM) comes with an auto-range feature that gives users the flexibility to perform quick and accurate meter measurements including voltage, resistance, and auxiliary measurements. In addition, the standard versions of the U1600 Series models also contain a data logger function.

The series' latest oscilloscopes, the U1602B and U1604B come in vivid orange cases, offering capabilities and functions equivalent to the U1600A Series.

A scope, true RMS DMM, a real-time data logger in one instrument

The U1600 Series is a robust, high performance and reliable handheld waveform and meter measurement tool for today's challenging industrial environments. Not only do these instruments provide fully featured oscilloscope functions, but also a 6,000-count true RMS DMM with real-time data logger. The DMM measurement functions include a voltmeter (for DC voltage, AC voltage and true RMS AC + DC voltage measurements), an ohmmeter (for 2-wire resistance, capacitance, diode and continuity tests), and an auxiliary meter (for temperature, ampere measurement)*.

Features

- Three-in-one solution: Dual channel oscilloscope, True RMS DMM, and Real-Time Data Logger
- Large 4.5" color LCD display
- Up to 40 MHz bandwidth with advanced triggering
- Up to 200 MSa/s sampling rate
- Up to 125 000 points recording length
- 22 automatic scope measurement functions available
- 6,000-count DMM resolution with built-in measurement functions including voltmeter, ohmmeter, and auxiliary meter
- Zoom and Dual Waveform Math functions (additional FFT function with four windowing techniques available in U1604B)
- Full remote control and data transfer via PC Link application software
- USB 2.0 full-speed interface connectivity
- Multi-language Quick Help support

^{*} additional accessories required and offered as optional

Clearly distinguish your waveform

The U1600 Series models come with a color display, which allows you to quickly and clearly identify your signal between two channels. The large LCD display – 4.5" with 320 x 240 resolution – makes it much easier for you to view more pieces of information at one glance.

Capture signal deviations, glitches and dropouts effectively

The U1600 Series offers the best product specification for users. This instrument provides a real-time sampling rate of up to 200 MSa/s. Use the U1600 Series to capture both instantaneous and repetitive signal anomalies effectively.

High-precision zoom-in capability in deep memory

With 125 kilobytes of physical memory, you can capture non-repeating signals at a higher sampling rate over a wider time base. With up to 125 000 points recording length, you can quickly zoom in the segment of interest and uncover even the most subtle details of the signal at a given time-base setting.

Isolate and analyze the signal you want to see

The U1600 Series comes with flexible triggering capabilities that allow you to isolate and capture the condition you want to characterize. The advanced triggering function includes edge, pulse width, pattern, and video signal triggering, giving you the flexibility needed to best capture your signal.

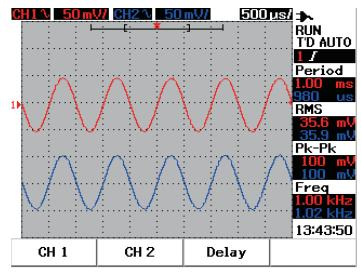
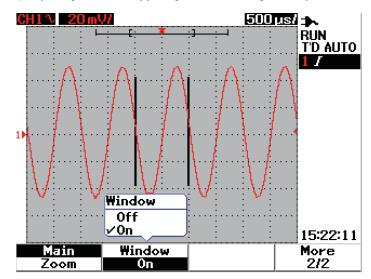
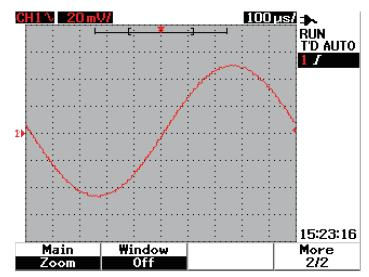


Figure 1. High-definition of color resolution in large 4.5" LCD display allows you to quickly distinguish and identify your signals and observe signal activity.



Before Zoom



After Zoom

Figure 2. With up to 125 000 points recording length, use the zoom-in function to magnify a signal to the segment of your interest and scrutinize subtle details of your signals.

FFT (U1604B only) and Dual Waveform Math functions for waveform analysis

Besides of the standard Dual Waveform Math (DWM) function in U1600 Series, the U1604B model is equipped with a FFT (Fast Fourier Transform) function. This function allows you to view the waveform in a frequency domain using four windowing techniques (Rectangular, Hanning, Hamming, Black-Harris). Use the DWM function to perform math functions for signal addition and subtraction from multiple channels.

Easy, straightforward connectivity

The U1600 Series expands the oscilloscope's capability with the PC Link application software that caters for data collection, storage and documentation needs from instrument via USB 2.0 full-speed connection. This PC Link application software is available for you to control the instrument remotely from a PC, retrieve your waveform and print it using a connected printer. User can connect to PC and/or USB flash drive to store waveform and setup, these can be done via:-

- USB 2.0 Full Speed Client for PC connectivity (Standard Option)
- USB 2.0 Full Speed Host for external storage and save waveform/setup (Option 001)

Built-in multi-lingual Quick Help menu provides instant assistance

Need assistance while operating the instrument? The built-in multi-lingual Quick Help menu helps to minimize downtime in the event that you need help to set up scope and DMM functions. The supported languages include English, German, Italian, Spanish, Portuguese, French, Korean, Traditional Chinese, Simplified Chinese, and Japanese.

Save and recall waveform and setup memories capability

Up to 10 waveform and configuration setups can be stored in the internal memory and recalled at any time for future use and reference, this feature can only be done on the instrument and data not extracted out to USB drive.

Log data for any DMM measurement

The sophisticated logger mode allows you to record and consolidate a sequence of data points for data plotting purposes.

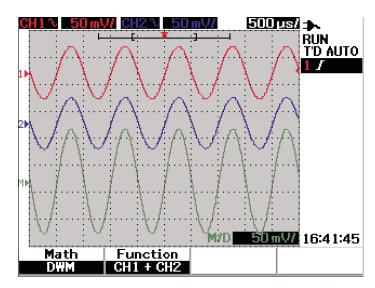


Figure 3. The U1600 Series comes equipped with DWM features, allowing you to perform spectrum analyses and evaluate signal additions and subtractions from multiple channels.

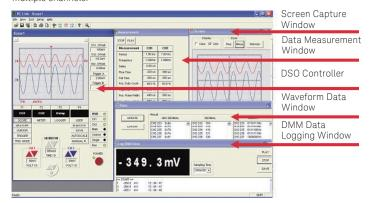


Figure 4. PC Link application software is available to enable data collection, storage and documentation needs via USB full-speed remote control from PC.

Scope Specifications^[1]

Vertical System: Scope Channels		
Bandwidth (-3 dB)	U1602B: DC to 20 MHz U1604B: DC to 40 MHz	
DC vertical gain accuracy 5 mV/div to 20 mV/div: ± 5% full scale 50 mV/div to 100 V/div: ± 3% full scale		
Scope Channel Triggering		
Trigger sensitivity	DC to 5 MHz: 0.8 divisions U1602B: 5 MHz to 20 MHz – 1 division U1604B: 5 MHz to 40 MHz – 1 division	

Scope Characteristics^[2]

Acquisition: Scope Channel	s	
Maximum sample rate	100 MSa/s per channel (50 s/div to 250 ns/div) ³ 200 MSa/s single channel and interleaved (125 ns/div) ⁴	
Equivalent sample rate	U1604B: 2.5 GSa/s (125 ns/div to 10 ns/div)	
Vertical resolution	8 bits	
Maximum recording length:	U1602B/U1604B: Up to 125 000 points, viewable on screen with zoom function	
Peak detection	5 ns	
Average	Selectable in average number of 2, 4, 8, 16, 32, 64, 128, 256	
Vertical System: Scope Char	nnels	
Analog channels Channel 1 and Channel 2 simultaneous acquisition		
Bandwidth (-3 dB)	U1602B: DC to 20 MHz U1604B: DC to 40 MHz	
AC coupled	< 10 Hz without probe < 1 Hz with 10 MΩ 10:1 probe	
Rise time	U1602B: < 17.5 ns U1604B: < 8.8 ns	
Single shot bandwidth	U1602B: 20 MHz U1604B: 40 MHz	
Vertical sensitivity	5 mV/div to 100 V/div (1:1 scope probe) 50 mV/div to 1 kV/div (10:1 scope probe) 500 mV/div to 10 kV/div (100:1 scope probe)	
Maximum input	CAT III 300 Vrms (up to 400 Hz) from terminal to ground	
Offset/Dynamic range	± 5 div	
Input impedance	1 MΩ I I < 20 pF	
Coupling	AC, DC, GND	

^{1.} All specifications are warranted. Specifications are valid after a 30-minute warm-up period and within a range of ±10 °C from firmware calibration temperature.

^{2.} All characteristics are typical performance values and are not warranted. Characteristics are valid after a 30-minute warm-up period and within a range of ±10 °C from firmware calibration temperature.

^{3.} Maximum sampling rates are shown here. Sampling rate will vary according to selected time base. For more information, please refer to User's and Service Guide.

^{4. 200} MS/s sampling rate is only available at 125 ns/div timebase

^{5.} Number of points displayed will vary according to time base selected. For more information, refer to User's and Service Guide

Drohoo		117560 60001: 1:1 paggiva proba	
Probes		U1560-60001: 1:1 passive probe U1561-60001: 10:1 passive probe	
		U1562-60001: 10:1 passive probe	
Probe attenuation factors		1x, 10x, 100x	
Coupling		3 Vp-p, ~ 1 kHz	
Maximum prob	be input	1x CAT III 300 VAC	
	,	10 x, 100x CAT III 600 VAC	
Noise peak-to-	-peak	3% of full scale or 5 mV, whichever is greater	
DC vertical off	fset accuracy	\pm 0.1% div \pm 2 mV \pm 0.5% offset value	
Single cursor a	accuracy	4% full scale	
Dual cursor ac	ccuracy	4% full scale	
Horizontal Sys	stem		
Range		U1602B: 50 ns to 50 s/div U1604B: 10 ns to 50 s/div	
Resolution		U1602B: 2 ns U1604B: 400 ps	
Reference pos	sition	Left, center, right	
Delay range (p		15 divisions	
Delay range (p	oost-trigger)	1000 divisions	
Analog Dt accuracy		± 3% reading ± 0.4% screen	
Modes		Main, XY, Roll	
RMS Jitter		5% of horizontal scale or 5 ns, whichever is higher	
Trigger System	m		
Source		Channel 1 and Channel 2	
Modes		Auto, normal, single	
Selections		Edge, pulse width, pattern, video	
	Edge	Trigger on a rising or falling edge of any source	
	Pattern	Trigger at the beginning of a pattern of high, low levels and rising or falling edge established conditions of AND, OR, NOR and NAND between the channels.	
	Pulse Width	200 ns to 10 s. Trigger when a positive or negative pulse width of any source larger than, less than, equal to or not equal to duration.	
	Video	Video trigger sensitivity: 0.7 division trigger level. Available to both Channel 1 and Channel 2. Analog progressive and interlaced video standards including NTSC, PAL and SECAM. Positive or negative sync pulse polarity. Modes – all fields, even fields, odd fields or line 5 – 263 within a field.	
Range		± 4 divisions from center screen	
Level accuracy ± 0.5 divisions		± 0.5 divisions	
Trigger sensitivity		DC to 5 MHz: 0.8 divisions U1602B: 5 MHz to 20 MHz – 1 division U1604B: 5 MHz to 40 MHz – 1 division	
		DC, AC (< 1 Hz), HF reject (> 50 kHz), LF reject (< 30 kHz), Noise reject	
		= 5,5 (

Measurement System		
Autoscale	Finds and displays all active scope channels, sets edge trigger mode on highest numbered channel, sets vertical sensitivity on scope channel. Requires voltage > 20 mVp-p, 0.5% duty cycle and frequency > 100 Hz.	
Automatic measurement	Measurements continuously updated.	
Voltage	Peak-to-peak, maximum, minimum, amplitude, top, base, +overshoot, -overshoot, preshoot, RMS, mean and one cycle mean.	
Time	Frequency, period, +width, -width, and +duty cycle and -duty cycle on any channel. Rise time, fall time, delay and phase shift.	
Cursors	Manually place readout of horizontal (X, Δ X) and vertical (Y, Δ Y).	
Waveform math	CH1 + CH2, CH1 – CH2, CH2 – CH1	
FFT ^[1]		
Window	Rectangular, Hanning, Hamming, Blackman-Harris	
Amplitude display	Selectable in amplitude displays of 1 dB, 2 dB, 5 dB, 10 dB	

Digital Multimeter Specifications^[1] ± (% reading + % range)

Funtion	Range	Frequency, Test Current or Burden Voltage	1 year Tcal ± 5° C
DC Voltage	600.0 mV		0.3 + 0.08
-	6.000 V		0.3 + 0.08
	60.00 V		0.3 + 0.08
	600.0 V		0.3 + 0.08
AC Voltage	600.0 mV - 600.0 V	50 Hz – 1 kHz	1.0 + 0.2
		1 kHz – 30 kHz	3.0 + 0.2
AC + DC Voltage	6.000 V - 600.0 V	50 Hz – 1 kHz	1.0 + 0.2
		1 kHz – 30 kHz	3.0 + 0.2
Resistance	600.0 Ω		0.5 + 0.2
	6.000 kΩ		0.5 + 0.2
	60.00 kΩ		0.5 + 0.2
	600.0 kΩ		0.5 + 0.2
	$6.000~\text{M}\Omega$		0.5 + 0.2
	60.00 ΜΩ		1.0 + 0.2
Capacitance	60.00 nF		2.0 + 0.2
	600.0 nF		2.0 + 0.2
	6.000 μF		2.0 + 0.2
	60.00 μF		2.0 + 0.2
	300.0 μF		2.0 + 0.2
Diode	1.000 V	0.5 mA	2.0 + 0.08

^{1.} For temperatures between 0 °C to 18 °C and 28 °C to 50 °C, add 0.1% of reading + 0.02% of range for every degree Celsius.

Auxiliary Meter Specifications ± (% of reading + % of range)

Function	Range	Frequency	1 year Tcal ± 5 °C	
Temperature ^[2] , °C	600.0 °C		0.3 + 0.08	
	6000°C		0.3 + 0.08	
Temperature ^[2] , °F	600.0 °F		0.3 + 0.08	
	6000 °F		0.3 + 0.08	
AC Current ^[3]	60.00 A	50 Hz – 1 kHz	1.0 + 0.2	
	600.0 A	50 Hz – 1 kHz	1.0 + 0.2	
Measurement Characteris	stics			
Full scale reading		6,000-count		
DC voltage, True RMS AC voltage		Maximum input voltage, 600 Vrms CAT II, 300 DC coupled input coupling	Maximum input voltage, 600 Vrms CAT II, 300 Vrms CAT III DC coupled input coupling	
Continuity		Beeper < 60 W in 600 W range		
Data Logger				
Source		Digital multimeter measurements		
Range		10 divisions		
Record size Up to 8800 data points (with option		Up to 8800 data points (with option 001)		
Time span	Time span Auto range 150 seconds to 20 days			
Time reference	Time from start			
Record method	cord method Selectable minimum, maximum and average			
Display System				
Display		4.5-inch diagonal color CSTN LCD		
Resolution		320 x 240 pixels		
Control		Contrast control, infinite persistance on/off		
Built-in help system		Functional help displayed by pressing help button		
Real-time clock	Real-time clock Time and date (user-adjustable)			
Storage				
Save/Recall (non-volatile)		Up to 10 setups and traces		

U1586B temperature module is needed to make measurements and is available as op
 U1583B AC current clamp needed to make measurements and is available as option. U1586B temperature module is needed to make measurements and is available as option.

General Characteristics

Power Adapter
Line voltage range 50/60 Hz, 100 – 240 VAC
Output voltage 12 VDC

Battery

Ni-MH rechargeable battery pack 7.2 V, 4500 mAH

Operating time: 4 hours

Charging time: 5 hours, measurement unit off

Allow ambient temperature during charging: 10 $^{\circ}\text{C}$ to 40 $^{\circ}\text{C}$

Operating Environment			
Temperature Operating full accuracy		Operating full accuracy	0 °C to 50 °C
		Non-operating	–20 °C to 70 °C
Humidit	у	Operating full accuracy	to 80% RH at 40 °C
Altitude		Operating full accuracy	Up to 2000 m
		Non-operating	15000 m (50000 ft)

ESD tolerance $\pm 4 \text{ kV}$ Safety Compliance

IEC 61010-1: 2001/EN61010-1: 2001 CSA C22.2 No. 61010-1: 2004

Pollution degree 2

This instrument is rated for indoor use only.

Dimensions (HxWxD)

24.1 cm height x 13.8 cm width x 6.6 cm depth

Weight

1.5 kg

1/0

USB 2.0 Full Speed Client - For PC connectivity (Standard Option) USB 2.0 Full Speed Host - For external USB storage (Option 001) Firmware upgrade through USB.

Standard Shipped Items

Item	U1602B/U1604B
U1560A 1:1 Scope probe	-
U1561A 10:1 Scope probe	x (2 units)
U1580A Test leads	Х
U1162A Alligator clips	Х
USB cable	Х
U1570A AC power adapter and cord	Х
U1571A Ni-MH battery pack	Х
Quick Start Guide	Х
Certificate of calibration	Х

Ordering Information







U1604B

Optional Accessories

Item		Description
	U1168A Standard test lead kit (with 19-mm and 4-mm probe tips)	 Test leads: CAT III 1000 V, CAT IV 600 V, 15 A Test probes (19-mm tip): CAT II 1000 V, 15 A Test probe (4-mm tip): CAT III 1000 V, CAT IV 600 V, 15 A (highly recommended for CAT IV environment) Alligator clips: CAT III 1000 V, CAT IV 600 V, 15 A Fine tip test probes: CAT II 300 V, 3 A SMT grabber: CAT II 300 V, 3 A Mini grabber (black only): CAT II 300V, 3 A
	U1161A Extended test lead kit	 Includes two test leads (red and black), two test probes, medium sized alligator clips and 4 mm banana plugs Test leads: CAT III 1000 V, CAT IV 600 V, 15 A Test probes: CAT III 1000 V, CAT IV 600 V, 15 A Medium Sized Alligator Clips: CAT III 1000 V, CAT IV 600 V, 15 A 4 mm Banana Plugs: CAT II 600 V, 10 A
	U1162A Alligator clips	 One pair of insulated alligator clips (red and black) Recommended for use with Keysight standard testleads Rated CAT III 1000 V, CAT IV 600 V, 15 A
\	U1163A SMT grabbers	 One pair of SMT grabbers (red and black) Recommended for use with Keysight standard test leads Rated CAT II 300 V, 3 A
G*	U1164A Fine-tip test probes	 One pair of insulated alligator clips (red and black) Recommended for use with Keysight standard test leads Rated CAT II 300 V, 3 A
	U1169A Test probe leads (with 19-mm tips and 4-mm tips)	 Test leads: CAT III 1000 V, CAT IV 600 V, 15 A Test probe (19-mm tip): CAT II 1000 V, 15 A Test probe (4-mm tip): CAT III 1000 V, CAT IV 600 V, 15 A (highly recommended for CAT IV environment)
6/	U1181A Immersion temperature probe	 Type-K thermocouple for use in oil and other liquids temperature measurements Measurement range: -50 °C to 700 °C Temperature module (U1586A) is required to connect to DMM inputs of the handheld scope U1184A Temperature probe adapter included for use with DMMs
6/	U1182A Industrial surface temperature probe	 Type-K thermocouple for use in still surface temperature measurements Measurement range: -50 °C to 400 °C Temperature module (U1586A) is required to connect to DMM inputs of the handheld scope U1184A Temperature probe adapter included for use with DMMs
6/	U1183A Air temperature probe	- Type-K thermocouple for use in air and non-caustic gas temperature measurements - Measurement range: -50 °C to 800 °C - Temperature module (U1586A) is required to connect to DMM inputs of the handheld scope - U1184A Temperature probe adapter included for use with DMMs

Optional Accessories, continued

Item		Description
	U1560A 1:1 Scope probe	 Includes ground alligator and hook clips Rated CAT III 300 V Frequency range from 0 to 45 MHz
	U1561A 10:1 Scope probe	- Includes ground alligator and hook clips - Rated CAT III 600 V - Frequency range from 0 to 250 MHz
	U1562A 100:1 Scope probe	 Includes ground alligator and hook clips Rated CAT III 600 V Frequency range from 0 to 300 MHz
	U1570A AC power adapter	AC power adapter for handheld scope Includes AC power based on country
<i>/</i>	U1554A Hook clip for probe tip	- Rated CAT II 1000 V, CAT III 600 V
	U1571A Ni-MH battery pack	- 4500 mA, 7.2 V
\$ 11s	U1580A DMM terminal test lead set	 Include 2 test leads, 2 test probes and 3 alligator clips Test leads: CAT III 1000V, CAT IV 600V, 15A rating Test probe (4-mm tips): CAT III 1000V, CAT IV 600V, 15A rating Alligator Clips: Cat III 1000V, CAT IV 600V, 15A rating
	U1583B AC current clamp	Dual range (40 A and 400 A) Rated CAT III 600 V BNC-to-banana plug provided, for use with DMMs or handheld scope
	U1586B Temperature module	 Measure -50°C to 1000°C/-58°F to 1832°F K-type bead probe supplied Can be used with U1181A, U1182A, and U1183A
	U1590A Soft carrying case	Dimensions: 9.6" (H) x 13.0" (W) x 4.5" (T)PVC leather material



www.axiestandard.org

AdvancedTCA® Extensions for Instrumentation and Test (AXIe) is an open standard that extends the AdvancedTCA for general purpose and semiconductor test. The business that became Keysight was a founding member of the AXIe consortium. ATCA®, AdvancedTCA®, and the ATCA logo are registered US trademarks of the PCI Industrial Computer Manufacturers Group.

www.lxistandard.org



LAN eXtensions for Instruments puts the power of Ethernet and the Web inside your test systems. The business that became Keysight was a founding member of the LXI consortium.

www.pxisa.org



PCI eXtensions for Instrumentation (PXI) modular instrumentation delivers a rugged, PC-based high-performance measurement and automation system.

Download your next insight

Keysight software is downloadable expertise. From first simulation through first customer shipment, we deliver the tools your team needs to accelerate from data to information to actionable insight.

- Electronic design automation (EDA) software
- Application software
- Programming environments
- Productivity software



Learn more at www.keysight.com/find/software

Start with a 30-day free trial. www.keysight.com/find/free_trials

Evolving Since 1939

Our unique combination of hardware, software, services, and people can help you reach your next breakthrough. We are unlocking the future of technology. From Hewlett-Packard to Agilent to Keysight.







myKeysight

myKeysight

www.keysight.com/find/mykeysight

A personalized view into the information most relevant to you.

http://www.keysight.com/find/emt_product_registration

Register your products to get up-to-date product information and find warranty information.

KEYSIGHT SERVICES Accelerate Technology Adoption. Lower costs.

Keysight Services

www.keysight.com/find/service

Keysight Services can help from acquisition to renewal across your instrument's lifecycle. Our comprehensive service offerings—onestop calibration, repair, asset management, technology refresh, consulting, training and more—helps you improve product quality and lower costs.



Keysight Assurance Plans

www.keysight.com/find/AssurancePlans

Up to ten years of protection and no budgetary surprises to ensure your instruments are operating to specification, so you can rely on accurate measurements.

Keysight Channel Partners

www.keysight.com/find/channelpartners

Get the best of both worlds: Keysight's measurement expertise and product breadth, combined with channel partner convenience.

www.keysight.com/find/mta

For more information on Keysight Technologies' products, applications or services, please contact your local Keysight office. The complete list is available at: www.keysight.com/find/contactus

Americas

Canada (877) 894 4414 Brazil 55 11 3351 7010 Mexico 001 800 254 2440 United States (800) 829 4444

Asia Pacific

Australia 1 800 629 485 800 810 0189 China Hong Kong 800 938 693 India 1 800 11 2626 Japan 0120 (421) 345 080 769 0800 Korea 1 800 888 848 Malaysia Singapore 1 800 375 8100 0800 047 866 Taiwan Other AP Countries (65) 6375 8100

Europe & Middle East

For other unlisted countries: www.keysight.com/find/contactus (BP-9-7-17)

Opt. 3 (IT)

0800 0260637



United Kingdom

www.keysight.com/go/quality

Keysight Technologies, Inc. DEKRA Certified ISO 9001:2015 Quality Management System

