Keysight Technologies

Multi-Channel Attenuation Control Units

J7204A/B (4-channels)

DC to 6/18 GHz

J7205A/B (5-channels)

DC to 6/18 GHz

Technical Overview







Key Features

- Exceptional 0.03 dB insertion loss repeatability per section for the entire 5 million cycles ensures accuracy and reduces calibration intervals
- Excellent attenuation accuracy and flatness ensures precise measurements
- Multi-channel attenuation path (up to 5-channels) enables multi-DUT measurements at one time
- LAN and GPIB interface with soft front panel provide easy connectivity, programming flexibility and control

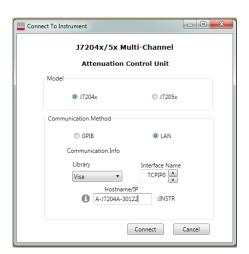
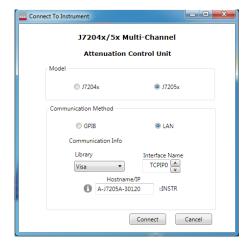




Figure 1. Soft front panel for J7204A/B multi-channel attenuation control unit



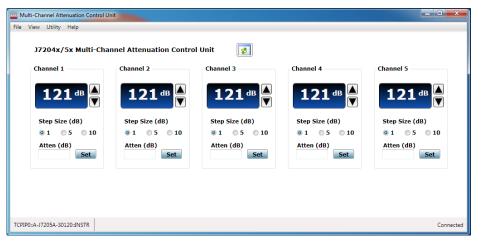


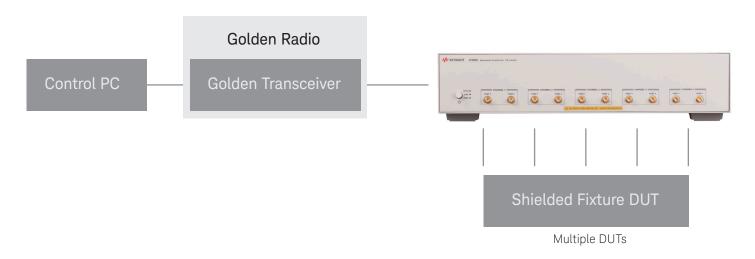
Figure 2. Soft front panel for J7205A/B multi-channel attenuation control unit

Mobile Receiver Sensitivity Test

Figure 3 shows the simplified test setup for measuring receiver sensitivity. The receiver sensitivity test measures a receiver's performance using known signal conditions which include: modulation and coding type, SNR, and power input levels. Using the specified conditions, receivers must be able to decode data bits with a specified bit error rate (BER) at different input power levels.

External step attenuators are normally used in mobile receiver sensitivity test as they provide accurate power levels. They allow for an extremely accurate power measurement where the power level from the source can be kept constant leaving the attenuator to handle the signal conditioning from 0 dB up to 121 dB. In this case, the power level linearity problem at the source itself can be eliminated.

The multi-channel attenuation control units provide calibration data (as an option) to allow you to do a correction on the attenuation value and provides you with the exact input power level for each DUT. In addition to the superb repeatability of 0.03 dB and excellent attenuation accuracy and flatness, this method ensures the utmost accuracy and stability of the input power when performing receiver sensitivity test.



 $Figure \ 3. \ Simplified \ test \ setup \ for \ mobile \ receiver \ sensitivity \ test \ using \ golden \ radio \ method$

Specifications

Specifications refer to the performance standards or limits against which the J7204A/B and J7205A/B attenuation control units are tested at 25°C.

Typical characteristics are included for additional information only and they are not warranted specifications. Those denoted as "typical", "nominal" or "approximate" and are printed in italic.

Specifications subject to change.

Product model	J7204A	J7204B	J7205A	J7205B
Frequency range	DC to 6 GHz	DC to 18 GHz	DC to 6 GHz	DC to 18 GHz
Number of channels	4-channels	4-channels	5-channels	5-channels
Attenuator type	Electro-mechanical attenuator	Electro-mechanical attenuator	Electro-mechanical attenuator	Electro-mechanical attenuator
Attenuation accuracy range/steps	0 to 121 dB, 1 dB steps	0 to 121 dB, 1 dB steps	0 to 121 dB, 1 dB steps	0 to 121 dB, 1 dB steps
Insertion loss repeatability	0.03 dB	0.03 dB	0.03 dB	0.03 dB
Max insertion loss (at 0 dB)	2.5 dB	DC to 6 GHz: 2.5 dB 6 to 18 GHz: 5.0 dB	2.5 dB	DC to 6 GHz: 2.5 dB 6 to 18 GHz: 5.0 dB
Return loss (VSWR)	14 dB (1.50)	DC to 6 GHz: 14 dB (1.50) 6 to 18 GHz: 10 dB (1.90)	14 dB (1.50)	DC to 6 GHz: 14 dB (1.50) 6 to 18 GHz: 10 dB (1.90)
Operating life per section	5 million cycles	5 million cycles	5 million cycles	5 million cycles
Switching speed per channel	100 ms	100 ms	100 ms	100 ms
Maximum input power	1 W (+30 dBm)	1 W (+30 dBm)	1 W (+30 dBm)	1 W (+30 dBm)
Connectivity	LAN and GPIB	LAN and GPIB	LAN and GPIB	LAN and GPIB
Connector type	SMA/Type-N	SMA/Type-N	SMA/Type-N	SMA/Type-N

J7204A/B and J7205A/B Supplemental Characteristics

Supplemental characteristics are intended to provide useful information. They are typical but non-warranted performance parameters.

J7204A/B and	J J7205A/B multi-channel attenuation control units
Power	100 to 240 VAC (50/60 Hz)
	The instrument can operate with main supply voltage fluctuations of up to ± 10% of the nominal voltage
	Air conditioning equipment (or other motor-operated equipment) should not be placed on the same AC line that powers the J7204A/B and J7205A/B
	The J7204A/B and J7205A/B maximum power is 50 W

Attenuation Accuracy

(± dB; reference from 0 dB setting)

Attenuation setting for step ranges (dB)	DC to 6 GHz	6 to 18 GHz
1 to 2	0.3	0.7
3 to 4	0.4	0.7
5 to 6	0.5	0.8
7 to 10	0.6	0.8
11 to 20	0.7	1.4
21 to 40	1.2	2
41 to 60	1.8	2.8
61 to 80	2.4	3.6
81 to 100	3	4.4
101 to 121	3.3	5.3

Typical Performance

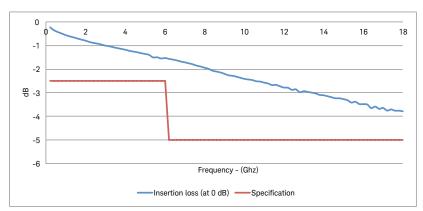


Figure 4. J7204A/B and J7205A/B insertion loss (at 0 dB) versus frequency

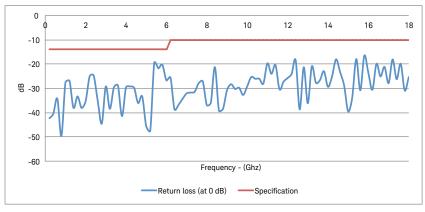


Figure 5. J7204A/B and J7205A/B return loss (at 0 dB) versus frequency

Environmental Specifications

The J7204A/B and J7205A/B multi-channel attenuation control units are designed to fully comply with Keysight Technologies' product specifications. The following information shows the summarized environmental specifications for this product.

Temperature range

Operating 0 to +55 °C Storage -40 to +70 °C

Relative humidity

Operating 95 % Relative Humidity (RH) at 40 °C, 5-day cycles

Storage 90% RH at 65 °C, 24 hours

Shock

End-use handling Delta-V: 1.6 m/s, duration < 3ms

Transportation 11.34 < m < 27.22 kg: 30 G, delta-V 6.76 m/s

Vibration

Operating random 5 to 500 Hz, 0.21 g RMS
Survival random 5 to 500 Hz, 2.09 g RMS
Swept sine 5 Hz to 500 Hz to 5 Hz, 0.5 g

Altitude

Operating 2,000 meters (6,651 feet) Storage 4,572 meters (15,000 feet)

ESD immunity

Direct discharge 4 kV per IEC/EN61000-4-2 Air discharge 8 kV per IEC/EN61000-4-2

Mechanical Dimension

Does not include SMA/Type-N connectors

*Dimensions are in mm (inches) nominal, unless otherwise specified

Specifications	J7204A/B	J7205A/B
Net weight	11 kg (24.25 lbs)	11.5 kg (25.35 lbs)
Dimension (H x W x D)	88.3 mm x 425.6 mm x 578.1 mm	

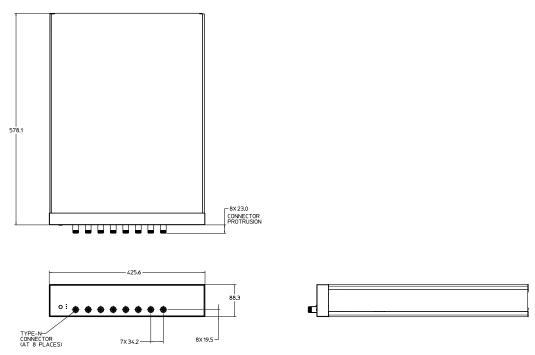


Figure 7. Product dimensions for J7204A/B (Option 001, Type-N connectors)

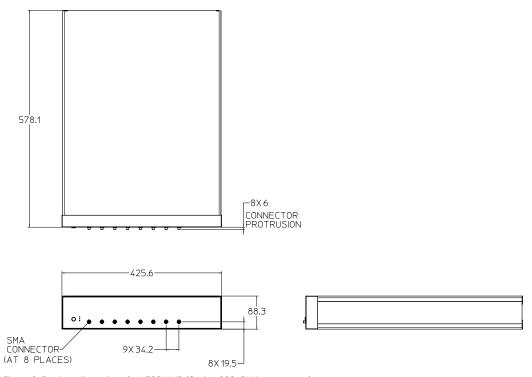


Figure 8. Product dimensions for J7204A/B (Option 002, SMA connectors)

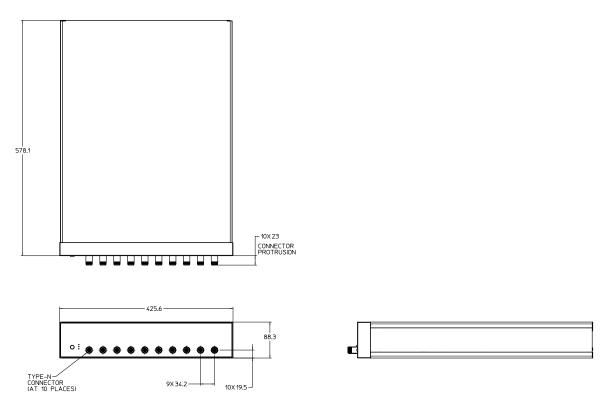


Figure 9. Product dimensions for J7205A/B (Option 001, Type-N connectors)

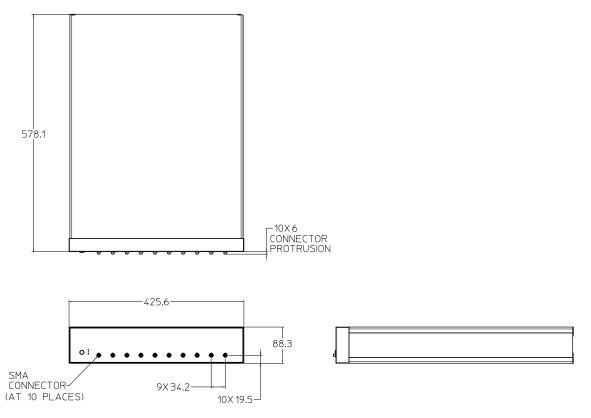


Figure 10. Product dimensions for J7205A/B (Option 002, SMA connectors)

Ordering Information

J7204A 4-channels attenuation control unit, DC to 6 GHz, 0 to 121 dB J7204B 4-channels attenuation control unit, DC to 18 GHz, 0 to 121 dB J7205A 5-channels attenuation control unit, DC to 6 GHz, 0 to 121 dB J7205B 5-channels attenuation control unit, DC to 18 GHz, 0 to 121 dB

Option 001 Type-N (f) connectors Option 002 SMA (f) connectors

UK6 Commercial calibration data

From Hewlett-Packard through Agilent to Keysight

For more than 75 years, we've been helping you unlock measurement insights. Our unique combination of hardware, software and people can help you reach your next breakthrough. Unlocking measurement insights since 1939.







1939 THE FUTURE

myKeysight

myKeysight

www.keysight.com/find/mykeysight

A personalized view into the information most relevant to you.

Keysight Infoline

www.keysight.com/find/service

Keysight Infoline

Keysight's insight to best in class information management. Free access to your Keysight equipment company reports and e-library.

Keysight Channel Partners

www.keysight.com/find/channelpartners

Get the best of both worlds: Keysight's measurement expertise and product breadth, combined with channel partner convenience.

www.keysight.com/find/attenuators

For more information on Keysight Technologies' products, applications or services, please contact your local Keysight office. The complete list is available at: www.keysight.com/find/contactus

Americas

Canada (877) 894 4414 Brazil 55 11 3351 7010 001 800 254 2440 Mexico United States (800) 829 4444

Asia Pacific

1 800 629 485 Australia China 800 810 0189 Hong Kong 800 938 693 India 1 800 11 2626 Japan 0120 (421) 345 080 769 0800 Korea Malaysia 1 800 888 848 1 800 375 8100 Singapore Taiwan 0800 047 866 Other AP Countries (65) 6375 8100

Europe & Middle East

Opt. 3 (IT)

0800 0260637

For other unlisted countries: www.keysight.com/find/contactus (BP-07-24-15)



United Kingdom

www.keysight.com/go/quality Keysight Technologies, Inc. DEKRA Certified ISO 9001:2008 Quality Management System

