DATA SHEET

D9010EMBP

Embedded Protocol Decode/Trigger Software for Infiniium Oscilloscopes

D9010EMBP works on all Infiniium oscilloscopes, and includes protocol decode and trigger for USB 1.x and 2.0, eUSB2, USB HSIC, USB-PD, eUSB2, PCI Express Gen1 and Gen2, and 10/100 Mbps Ethernet.





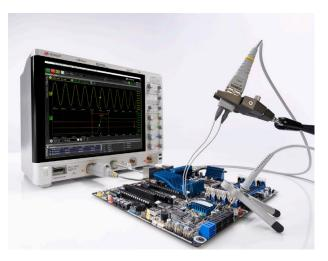
Table of Contents

Product Overview	;
USB 2.0 / eUSB2	ŀ
USB-PD	;
PCI Express7	,
10/100 Mbps Ethernet	3
Ordering information and related literature	,
http://www.keysight.com/find/software10)

Product Overview

This document is designed to help you understand what is available in D9010EMBP. For assistance in using the software, please reference the latest user's guide, programmer's guides, and online help for Infiniium available on Keysight.com.

Embedded serial bus interfaces are widely used today in electronic designs for communication. In many designs these serial buses tend to provide content-rich points for debug and test. Extend your scope capability with the D9010EMBP embedded serial protocol triggering and decode application! This application makes it easy to debug and test designs that include embedded serial protocols using Infiniium oscilloscopes. Get access to a rich set of integrated protocol level triggers specific to each serial bus. When serial triggering is selected, the application enables special real-time triggering hardware inside the scope.



Hardware-based triggering ensures that the scope never misses a trigger event when armed. This hardware takes signals acquired using either scope or digital channels and reconstructs protocol frames. It then inspects these protocol frames against specified protocol-level trigger conditions and triggers when the condition is met.

- Easy access to setup with a dedicated Serial Decode front panel key.
- Setup your scope to show protocol decode in less than 30 seconds with an auto setup key for every protocol that sets threshold levels, baud rates, sample rate, memory depth and more.
- Save time and eliminate errors by viewing packets at the protocol level on the physical waveform, or in tabular or graphical format.
- Easy to use search and navigate tools allow you to search through long sets of data and find specific packets of interest on the serial bus.
- Segmented memory allows you to capture seconds to days' worth of serial protocol traffic. The scope fills memory in segments as each acquisition sees a trigger condition, using time tags to track time between segments.



USB 2.0 / eUSB2 Low- and full-speed

USB 1.x runs at 1.5 Mbps (low-speed) and 12 Mpbs (fullspeed). Decoding for USB 1.x is located in the Protocol Decode menu under USB 2.0, as the 1.x standards were absorbed into USB 2.0 upon its release. Analog and digital channels, as well as waveform memory and math, can be selected as sources for D+ and D-. Single-ended probes must be used for 1.x trigger and decode on analog channels. Users have access to an auto-setup key that will configure the oscilloscope for decoding and triggering. D9010EMBP provides not only decode, but also listing window view, software searching, and trigger on search.

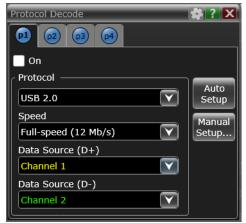


Figure 1. USB full-speed protocol decode setup window.

High-speed

USB 2.0 runs at 480 Mbps. Analog and digital channels, as well as waveform memory and math, can be selected as sources for D+ and D-. Differential probes must be used for 2.0 trigger and decode on analog channels, and oscilloscopes with 2.5 GHz or greater bandwidth are recommended. Users have access to an auto-setup key that will configure the oscilloscope for decoding and triggering. D9010LSSP provides not only decode, but also listing window view, software searching, and trigger on search.



Figure 2. USB high-speed trigger and decode, with protocol lister and detailed packet view.

High-Speed Inter-Chip

HSIC (also called InterChip USB, IC-USB, or USB-IC) is a low power variant of the standard physical USB interface that is designed for direct chip-to-chip communications by restricting bus lengths to under 10 cm. In doing so, HSIC uses 50% less power and up to 75% less board area than a traditional USB 2.0 layout. HSIC signals at 1.2 V and 480 Mbps. D9010USBP is able to trigger and decode HSIC data with or without a strobe signal for clocking.

USB 2.0, eUSB2 and HSIC specifications and characteristics

Data sources (D+ and D-)	Any analog channel Any digital channel (MSO only) Any waveform memory Any waveform math
Supported speeds	Low-speed (1.5 Mbps) Full-speed (12 Mbps) High-speed (480 Mbps) HSIC (480 Mbps)
Auto setup	Automatically configures trigger levels, decode thresholds, sample rate, memory depth, holdoff, and trigger
Oscilloscope requirements	Keysight recommends an oscilloscope and probe of 2.5 GHz or faster for accurate measurements of the USB 2.0 and HSIC bus.
Probing requirements	Low- and full-speed: single-ended required High-speed: differential required* HSIC: High-impedance probes recommended
Trigger options	Tokens: OUT, IN, SOF, SETUP Can AND with: PID check, address, endpoint, and/or CRC (pick three) Data: DATA0, DATA1, DATA2, MDATA Can AND with: payload and/or PID check Handshake: ACK, NAK, NYET, STALL Can AND with: PID check Special: RESERVED, SPLIT, PING, PRE/ERR Can AND with: RESERVED, PRE/ERR: PID check only PING: PID check, address, endpoint, CRC (pick three) SPLIT: PID check, address, SC (SSPLIT or CSPLIT), port, S (full or low speed), E/U, ET (control, isochronous, bulk, interrupt), CRC (pick three) Errors: Any error, PID error, Bad 5- or 16-bit CRC, glitch (double transition)

USB-PD

Introduction of the USB Type-C connector also introduced the enhanced capabilities of USB-PD. The CC line in the Type-C connector is a singleended, BMC encoded, 4b/5b signal used for Power Delivery (PD) negotiation. USB-PD is responsible for negotiating power levels, device type, connector orientation, charging infrastructure, and other capabilities like ALT mode. This application includes a suite of configurable protocol-level trigger conditions specific to USB-PD. When serial triggering is selected, the application enables special real-time triggering hardware inside the Infiniium S-Series oscilloscope.

Trigger	* ? X
Sequence(A→B)	Sweep
Edge Then Edge A	🔘 Auto
Timeout Window Gallery	Triggered
Protocol JULL	Conditioning
Protocol Source	Trigger Action
p1:USB Power Delivery Setup	Thresholds
Гуре	Clear Trigger
Control Packets	Settings
Get_Source_Cap	Save/Load Trigger Setup
S Fields	
Port Data Role VIFP	
Port Power Role 💟 Sink 💟	
Message Id 🔽 6 Hex 💟	
View As Bits	

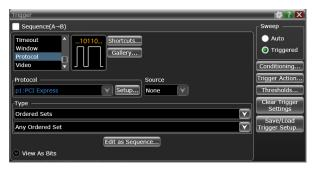
USB-PD specifications and characteristics

CC line sources	Any analog channel Any waveform memory Any waveform math
Probing requirements	Single ended
Supported protocols	R2.0 V1.0 R3.0 V1.1
Auto setup	Automatically configures trigger levels, decode thresholds, sample rate, memory depth, holdoff, and trigger
Decode options	Symbol display format: Label, 8-bit, 10-bit
Trigger options	Ordered Sets Control Packets Data Packets Extended Packets Errors Various fields can be ANDed to packet triggers

PCI Express

PCI Express® interfaces are gaining in popularity outside of the computer industry. PCIe® buses can provide a content-rich point for debug and test. Keysight's D9010EMBP provides an economical alternative for low-level PCIe Gen1 and Gen2 debug.

The application includes a powerful serial search tool that allows you to search for a data patterns or search conditions like errors or data packets. The application Includes five "tabs" for easy viewing of the PCIe bus:



- Details tab breaks the packets into easy-to-read textual fields. Hovering shows additional detail.
- Payload tab shows data carried by the packet in byte-by-byte HEX and ASCI.
- Header tab shows packets in a data book format. Hovering on any tab reveals additional detail.
- Packets tab that shows full details of each individual packet
- Symbols tab that shows the high level decoding of the bus

PCIe Gen1 and Gen2 use high data rates, so please take note of bandwidth and probing requirements below to suit your testing needs.

PCI Express specifications and characteristics		
PCIe sources (data and clock)	Any analog channel (max 2 for decode) Any waveform memory Any waveform math	
Supported speeds	Gen1 (2.5 Gbps) x1 (bi-directional) x4/x8/x16 can be monitored one lane at a time Gen2 (5.0 Gbps) x1 (bi-directional) x4/x8/x16 can be monitored one lane at a time	
Auto setup	Automatically configures trigger levels, decode thresholds, sample rate, memory depth, holdoff, and trigger	
Oscilloscope requirements	Gen1: 4 GHz of bandwidth Gen2: 8 GHz of bandwidth	
Probing requirements	Gen1: 5 GHz or higher, differential Gen2: 10 GHz or higher, differential	
Decode options	Symbol display format: K/D codes, Label, 8-bit, 10-bit Scrambled / unscrambled data symbols Electrical IDLE presence ON/OFF	
Trigger options ^[1]	Ordered sets, training sequences, packets, DLLP packets, TLP packets, 3DW packets, 4DW packets, symbol sequence, errors. Dozens of fields can be ANDed with certain packet types.	

^{1.} There are extreme levels of sub-level trigger options and abilities. Contact Keysight if you want to verify that D9010EMBP has the exact trigger you may need.

10/100 Mbps Ethernet

The application makes it easy to debug and test Ethernet designs on your Infiniium Series oscilloscope. Debugging Ethernet signals is as simple as clicking the "Auto Setup" button and capturing Ethernet protocol data, and decoding packets can be done in less than 30 seconds. The "Auto Setup" button automatically configures the sample rate, memory depth, threshold and trigger levels. As pictured here, you can also d isplay bidirectional serial data from the transmitter (yellow) and receiver (green) at the same time with time-correlated data. Decoded packets are shown below the waveforms and in the decode listings windows.



Ethernet Specifications and characteristics

Data sources	Any analog channel Any waveform memory Any waveform math	
10BASE-T and 100BASE-TX Supported protocols IPv4 and IPv6 UDP and TCP		
Auto setup Automatically configures trigger levels, decode thresholds, sample ramemory depth, holdoff, and trigger		
Oscilloscope requirements	scope requirements Any Infiniium Series oscilloscope, >500 MHz	
Probing requirements	Probing requirements Differential, >500 MHz	
Decode options Symbol display format (100BASE-TX): Label, 8-bit, 10-bit Electrical IDLE presence (100BASE-TX): ON/OFF		
Trigger options ^[1]	Any packet, ARP, IPv4, IPv4 ICMP, IPv6, IPv6 ICMP, IPv6 extension headers, 802.1Q, 802.ad, ethernet packet, symbol sequence, errors. Many can be ANDed with up to three various fields.	

1. There are extreme levels of sub-level trigger options and abilities. Contact Keysight if you want to verify that D9010EMBP has the exact trigger you may need.

Ordering information and related literature

Flexible Software Licensing and KeysightCare Software Support Subscriptions

Keysight offers a variety of flexible licensing options to fit your needs and budget. Choose your license term, license type, and KeysightCare software support subscription.

License Terms

Perpetual – Perpetual licenses can be used indefinitely.

Time-based – Time-based licenses can be used through the term of the license only (6, 12, 24, or 36 months).

License Types

Node-locked – License can be used on one specified instrument/computer.

Transportable – License can be used on one instrument/computer at a time but may be transferred to another using Keysight Software Manager (internet connection required).

USB Portable – License can be used on one instrument/computer at a time but may be transferred to another using a certified USB dongle (available for additional purchase with Keysight part number E8900-D10).

Floating (single site) – Networked instruments/computers can access a license from a server one at a time. Multiple licenses can be purchased for concurrent usage. Three types of floating license are available: **Single Site**: 1-mile radius from the server; **Single Region**¹: Americas; Europe; Asia; **Worldwide** (export restriction identified in End User License Agreement (EULA)).

¹ Americas (North, Central, and South America, Canada); Europe (European Continent, Middle Eastern Europe, Africa, India); Asia (North and South Asia Pacific Countries, China, Taiwan, Japan)

KeysightCare Software Support Subscriptions

KeysightCare Software Support Subscription provides peace of mind amid evolving technologies.

- Ensure your software is always current with the latest enhancements and measurement standards.
- Gain additional insight into your problems with live access to our team of technical experts.
- Stay on schedule with fast turnaround times and priority escalations when you need support.

Perpetual licenses are sold with a 12 (default), 24, 36, or 60-month software support subscription. Support subscriptions can be renewed for a fee after that.

Time-based licenses include a software support subscription through the term of the license.

Selecting your license:

- **Step 1.** Choose your software product (eg. D9010EMBP).
- Step 2. Choose your license term: perpetual or time-based.
- **Step 3.** Choose your license type: node-locked, transportable, USB portable, or floating.

Step 4. Depending on the license term, choose your support subscription duration.

Examples:

If you selected: Your quote will look like:		l look like:
	Part Number	Description
D0010EMPD node looked perpetual licenses with a	D9010EMBP	Embedded Protocol Decode/Trigger Software
D9010EMBP node-locked perpetual license with a 12-month support subscription	R-B5P-001-A	Node-locked perpetual license
	R-B6P-001-L	KeysightCare software support subscription, node-locked–12 months
	Part Number	Description
D9010EMBP transportable time-based 6-month	D9010EMBP	Embedded Protocol Decode/Trigger Software
license	R-B4P-001-F	6-months, node-locked, license, KeysightCare software support subscription

To configure your product and request a quote:

http://www.keysight.com/find/software

Contact your Keysight representative or authorized partner for more information or to place an order: www.keysight.com/find/contactus

Related literature

Туре	Description / URL
Brochure	Infiniium S-Series (500 MHz to 8 GHz real time oscilloscope)
Brochure	Infiniium VSeries (8 GHz to 33 GHz real time oscilloscope)
Data Sheet	Infiniium UXR Series (13 GHz to 110 GHz real time oscilloscope)
Brochure	30 Things Only Infiniium Oscilloscopes Can Do

Learn more at: www.keysight.com

For more information on Keysight Technologies' products, applications or services, please contact your local Keysight office. The complete list is available at: www.keysight.com/find/contactus

