

# 5U1000

- 5 Watts CW
- 10kHz-1000MHz

#### **Features**

The Model 5U1000 is a solid-state, self-contained, air-cooled, broadband amplifier designed for applications where instantaneous bandwidth, high gain and linearity are required. Housed in a stylish, contemporary cabinet, the unit is designed for benchtop use.

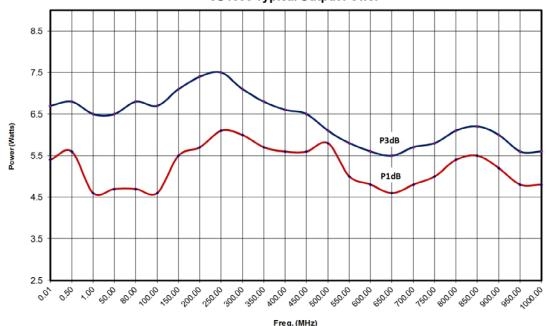


The Model 5U1000, when used with a sweep generator, will provide a minimum of 5 watts of RF power. Included is a front panel gain control which permits the operator to conveniently set the desired output level. The 5U1000

is protected from RF input overdrive by an RF input leveling circuit which controls the RF input level to the RF amplifier first stage when the RF input level is increased above 0dBm. The Model 5U1000 is equipped with a control panel which provides a gain control adjustment knob. The Model 5U1000 provides readily available RF power for typical applications such as RF susceptibility testing, antenna and component testing, watt meter calibration, and as a driver for frequency multipliers and higher power amplifiers.

The export classification for this equipment is EAR99. These commodities, technology or software are controlled for export in accordance with the U.S. Export Administration Regulations. Diversion contrary to U.S. law is prohibited.

#### 5U1000 Typical Output Power



AR RF/Microwave Instrumentation 160 School House Rd Souderton, PA 18964 215-723-8181

For an applications engineer call:800.933.8181

www.arworld.us

Page 2

#### 5U1000

- 5 Watts CW
- 10kHz-1000MHz

#### **Specifications**

RATED OUTPUT POWER: 5 watts minimum INPUT FOR RATED OUTPUT: 1.0 mW Max

POWER OUTPUT @ 3dB COMPRESSION:

Typical: 5.0 watts, Minimum: 4.5 watts

**POWER OUTPUT @ 1dB COMPRESSION:** Typical: 4.0 watts, Minimum: 3.5 watts

FLATNESS: ±1.3 dB typical, ±1.5 dB maximum

FREQUENCY RESPONSE: 10kHz-1000 MHz instanta-

neously

GAIN (at maximum setting): 37 dB minimum

GAIN ADJUSTMENT (Continuous Range): 20 dB mini-

mum

INPUT IMPEDANCE: 50 ohms, VSWR 2.0:1 maximum

**OUTPUT IMPEDANCE:** 50 ohms nominal

**MISMATCH TOLERANCE:** 100% of rated power without foldback. Will operate without damage or oscillation with any magnitude and phase of source and load impedance. See Application Note #27.

**MODULATION CAPABILITY:** Will faithfully reproduce AM, FM, or Pulse modulation appearing on input signal.

THIRD ORDER INTERCEPT: 46 dBm typical NOISE FIGURE: 8 dB maximum, 6 dB typical

HARMONIC DISTORTION: Minus 20 dBc maximum at

3.5 watts

SPURIOUS: Minus 73 dBc typical

PRIMARY POWER (selected automatically):

90-264 VAC, 50/60Hz, 70 watts

**CONNECTORS:** 

RF Input: N female, front RF Output: N female, front

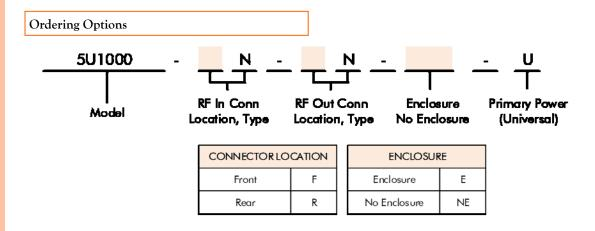
**COOLING:** Forced air (self contained fans)

**WEIGHT:** 4.5 kg (11 lbs)

**SIZE (W x H x D):**  $26.0 \times 11.4 \times 28.2 \text{ cm}$  (10.25 x 4.5

x 11.1 in)

**EXPORT CLASSIFICATION: EAR99** 



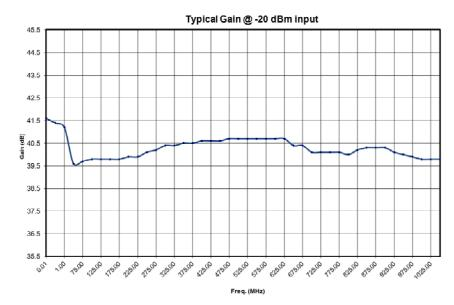
Contact your AR RF/Microwave Instrumentation Sales Associate for specific model configuration pricing.

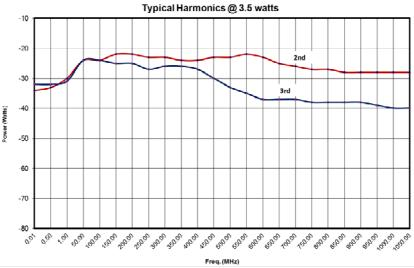
Graphs

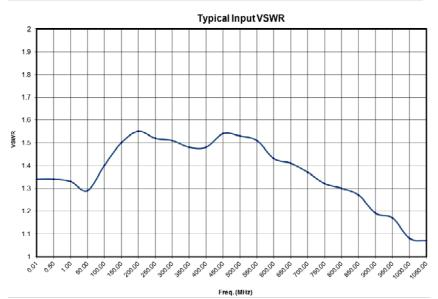
Page 3

## 5U1000

- 5 Watts CW
- 10kHz-1000MHz



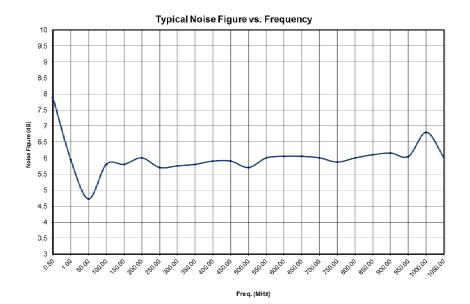




Graphs Page 4

## 5U1000

- 5 Watts CW
- 10kHz-1000MHz



### **Envelope Drawing**

