

- 500 watts CW
- 80MHz-1000MHz
- Class A
- Portable
- Full VSWRtolerant
- CE & RoHS Compliant
- High Efficiency

#### **Features**

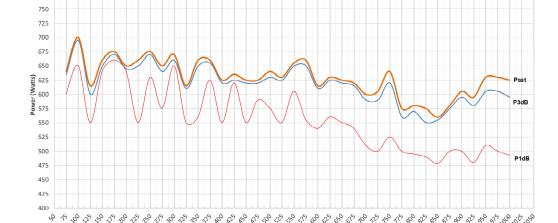
800 775

The Model 500W1000C is a solid-state, self-contained, air-cooled, broadband amplifier designed for applications where instantaneous bandwidth, high gain and linearity are required. Available in a stylish, contemporary cabinet for benchtop use or with cabinet removed for rack mounting.

The Model 500W1000C, when used with a sweep generator, will provide a minimum of 500 watts of RF power. Included is a front panel gain control which permits the operator to conveniently set the desired output level. The 500W1000C is protected from RF input overdrive by an RF input leveling circuit which controls the RF input level to the RF amplifier first stage when the RF input level is increased above OdBm. The RF amplifier stages are protected from over-temperature by removing the DC voltage to them if an over-temperature condition occurs due to cooling blockage or fan failure. The Model 500W1000C is equipped with a Digital Control Panel (DCP) which provides both local and remote control of the amplifier. The DCP uses a color LCD touch screen display to indicate the operate status and fault conditions if an overtemperature or power supply fault has occurred. The unit can be returned to operate when the condition has been cleared.

All amplifier control functions and status indications are available remotely through the included Remotes Package. The Remotes Package includes GPIB/IEEE-488 format, RS-232 hardwire and fiber optic, USB, and Ethernet. The bus interface connector is located on the back panel and positive control of local or remote operation is assured by a Local/Remote switch on the front panel of the amplifier. Also included with the Remotes Package is a safety interlock circuit for use with external safety switch interlocks. This circuit prevents the amplifier from going into operate mode unless the external connection is made. A jumper plug is provided for cases where this functionality is not needed. Optional RF sample ports are available to allow for any forward and reverse power monitoring.

The export classification for this equipment is EAR99.



Freg (MHz)

500W1000C Typical Output Power

AR RF/Microwave Instrumentation 160 School House Rd Souderton, PA 18964 215-723-8181

For an applications engineer call:800.933.8181

www.arworld.us

ISO 9001 Certified

- 500 watts CW
- 80MHz-1000MHz

#### Specifications

RATED OUTPUT POWER: 600 watts typical, 500 watts minimum

INPUT FOR RATED OUTPUT: 1.0 mW Max

#### POWER OUTPUT @ 3dB COMPRESSION:

Typical: 575 watts, Minimum: 525 watts up to 700

MHz; 475 watts 700-1000MHz

#### POWER OUTPUT @ 1dB COMPRESSION:

Typical: 500 watts, Minimum: 450 watts up to 700

MHz; 425 watts 700-1000MHz

**FLATNESS:**  $\pm 1.0$  dB typical,  $\pm 1.5$  dB maximum

FREQUENCY RESPONSE: 80MHz-1000 MHz instanta-

neously

GAIN (at maximum setting): 57 dB minimum

GAIN ADJUSTMENT (Continuous Range): 25 dB mini-

mum

INPUT IMPEDANCE: 50 ohms, VSWR 1.5:1 maximum

**OUTPUT IMPEDANCE:** 50 ohms nominal

**MISMATCH TOLERANCE:** 100% of rated power without foldback. Will operate without damage or oscillation with any magnitude and phase of source and load impedance. See Application Note #27.

MODULATION CAPABILITY: Will faithfully reproduce AM, FM, or Pulse modulation appearing on input signal

THIRD ORDER INTERCEPT: 63 dBm typical NOISE FIGURE: 8 dB maximum; 6 dB typical

HARMONIC DISTORTION: Minus 20 dBc maximum at

425 watts; minus 30 dBc typical at 425 watts

SPURIOUS: Minus 73 dBc typical

PRIMARY POWER: 100-240 VAC, 50/60Hz, 1800

watts

**CONNECTORS:** RF Input: N female RF Output: N female

**REMOTES PACKAGE:** 

IEEE-488: 24-pin female

RS-232: 9-pin subminiature D (female) Fiber optic: ST Conn Tx and Rx RS-232

USB 2.0: Type B Ethernet: RJ-45

Safety Interlock: 15-pin subminiature D

**COOLING:** Forced air (self contained fans)

WEIGHT:

With Cabinet 69.4 kg (153 lbs) Without Cabinet 50.8 kg (112 lbs)

SIZE (W  $\times$  H  $\times$  D):

With cabinet: 50.3 x 38.1 x 74.9 cm (19.8 x 15 x 29.5

in)

Without Cabinet:  $48.3 \times 35.6 \times 74.9 \text{ cm}$  (19 x 14.0 x

29.5 in)

#### **ENVIRONMENTAL:**

Operating Temperature: 5°C / +40°C Operating Altitude: Up to 2000M

Shock and vibration: Normal Truck Transport

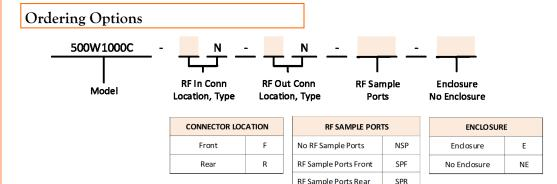
#### **REGULATORY COMPLIANCE:**

EMC EN 61326-1 Safety UL 61010-1

CAN/CSA C22.2 #61010-1

CENELEC EN 61010-1 RoHS DIRECTIVE 2011/65/EU

**EXPORT CLASSIFICATION: EAR99** 



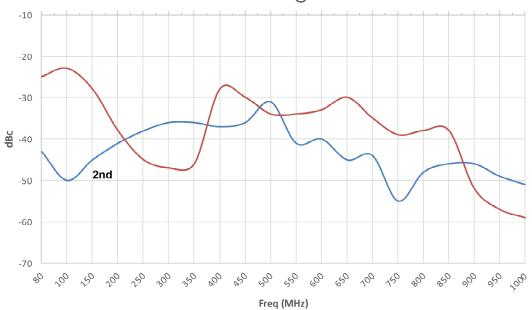
Contact your AR RF/Microwave Instrumentation Sales Associate for specific model configuration pricing.

- 500 watts CW
- 80MHz-1000MHz

# Graphs





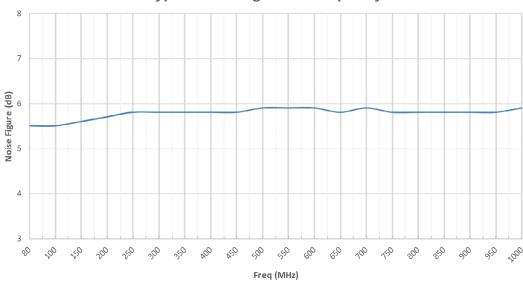


# Graphs

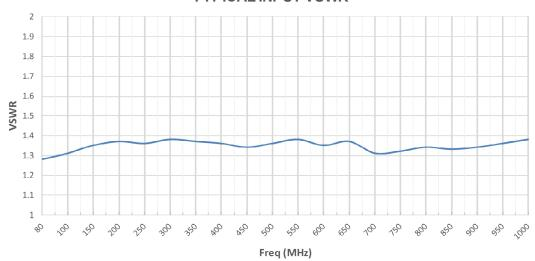
## 500W1000C

- 500 watts CW
- 80MHz-1000MHz

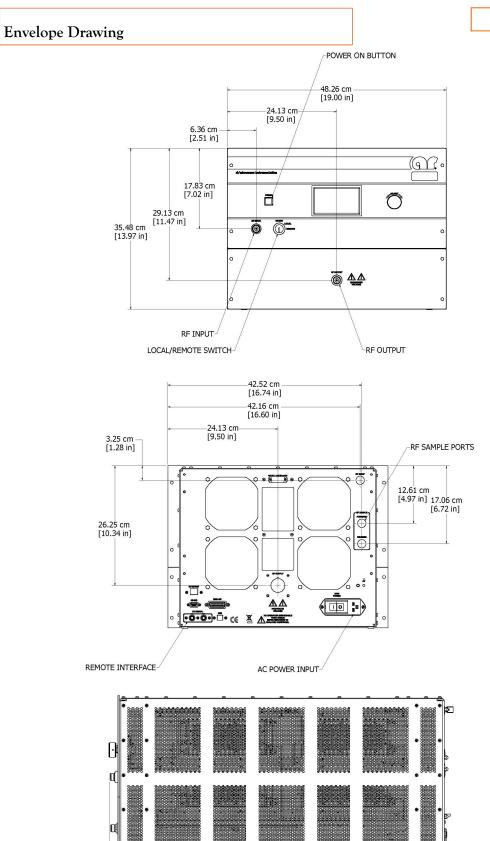
# Typical Noise Figure vs. Frequency



#### **TYPICAL INPUT VSWR**



- 500 watts CW
- 80MHz-1000MHz



74.75 cm [29.43 in]