

Features

500A250D

- 500 Watts CW
- 10kHz-250MHz
- Class A
- Portable
- Full VSWRtolerant
- CE & RoHS Compliant
- High Efficiency

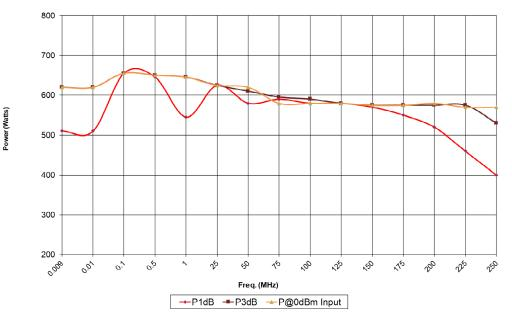
The Model 500A250D is a solid-state, selfcontained, air-cooled, broadband amplifier designed for applications where instantaneous bandwidth, high gain and linearity are required. Available in a stylish, contemporary cabinet for benchtop use or with cabinet removed for rack mounting.

The Model 500A250D, when used with a sweep generator, will provide a minimum of 525 watts of RF power from .01-250MHz. Included is a front panel gain control which permits the operator to conveniently set the desired output level. The 500A250D is protected from RF input overdrive by an RF input leveling circuit which controls the RF input level to the RF amplifier first stage when the RF input level is increased above OdBm. The RF amplifier stages are protected from overtemperature by removing the DC voltage to them if an over-temperature condition occurs due to cooling blockage or fan failure. The Model 500A250D is equipped with a Digital Control Panel (DCP) which provides both local and remote control of the amplifier. The DCP uses a color LCD touch screen display to indicate the operate status and fault conditions if an over-temperature or power supply fault has occurred. The unit can be returned to operate when the condition has been cleared.

All amplifier control functions and status indications are available remotely through the included Remotes Package. The Remotes Package includes GPIB/IEEE-488 format, RS-232 hardwire and fiber optic, USB, and Ethernet. The bus interface connector is located on the back panel and positive control of local or remote operation is assured by a Local/Remote switch on the front panel of the amplifier. Also included with the Remotes Package is a safety interlock circuit for use with external safety switch interlocks. This circuit prevents the amplifier from going into operate mode unless the external connection is made. A jumper plug is provided for cases where this functionality is not needed. Optional RF sample ports are available to allow for easy forward and reverse power monitoring.

The export classification for this equipment is $\ensuremath{\mathsf{EAR99}}$.

500A250D Typical Output Power



AR RF/Microwave Instrumentation 160 School House Rd Souderton, PA 18964 215-723-8181

For an applications engineer call:800.933.8181

www.arworld.us

ISO 9001 Certified



500A250D • 500 Watts CW

10kHz-250MHz

Specifications

RATED OUTPUT POWER:

600W typical, 525W minimum; .01-250MHz

POWER OUTPUT @ 3dB COMPRESSION: 600W typical, 525W minimum; .01-200MHz 550W typical, 475W minimum, 200MHz-250MHz

POWER OUTPUT @ 1dB COMPRESSION: 550W typical, 475W minimum; .01-200MHz 425W typical, 375W minimum, 200MHz-250MHz

FLATNESS: ±1.5 dB typical, ±2.0 dB maximum

FREQUENCY RESPONSE: 10kHz-250 MHz instantaneously

GAIN (at maximum setting): 57.2 dB minimum

GAIN ADJUSTMENT (Continuous Range): 20 dB minimum

INPUT IMPEDANCE: 50 ohms, VSWR 2.0:1 maximum

OUTPUT IMPEDANCE: 50 ohms nominal

MISMATCH TOLERANCE: Will operate without damage or oscillation when connected to any load impedance without the aid of foldback circuitry.

MODULATION CAPABILITY: Will faithfully reproduce AM, FM, or Pulse modulation appearing on input signal.

THIRD ORDER INTERCEPT: 68 dBm typical

NOISE FIGURE: 7.0 dB typical

HARMONIC DISTORTION: Minus 20 dBc maximum at 400 watts; <-20dBc typical at 500 watts

SPURIOUS: Minus 73 dBc typical

PRIMARY POWER: 200-240 VAC, 50/60Hz, 2400 watts

CONNECTORS:

RF Input: N female RF Output: N female RF Sample Ports: N female (optional)

REMOTES PACKAGE:

IEEE-488:24-pin femaleRS-232:9-pin subminiature D (female)Fiber optic:ST Conn Tx and Rx RS-232USB 2.0:Type BEthernet:RJ-45Safety Interlock:15-pin subminiature D

COOLING: Forced air (self contained fans)

WEIGHT:

With Cabinet78 kg (171 lbs)Without Cabinet58 kg (128 lbs)

SIZE (W x H x D):

With cabinet: 50.3 x 38.1 x 75.5 cm (19.8 x 15.0 x 29.7 in) Without Cabinet: 48.3 x 35.6 x 75.5 cm (19 x 14.0 x 29.7 in)

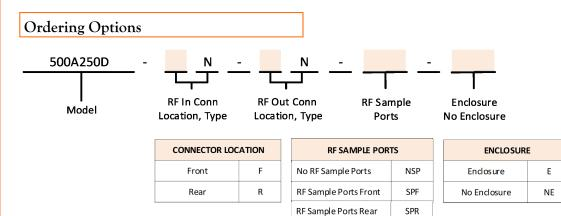
ENVIRONMENTAL:

Operating Temperature: $5^{\circ}C / +40^{\circ}C$ Operating Altitude: Up to 2000M Shock and vibration: Normal Truck Transport

REGULATORY COMPLIANCE:

EMC	EN 61326-1
Safety	UL 61010-1
	CAN/CSA C22.2 #61010-1
	CENELEC EN 61010-1
RoHS	DIRECTIVE 2011/65/EU

EXPORT CLASSIFICATION: EAR99



Contact your AR RF/Microwave Instrumentation Sales Associate for specific model configuration pricing.

500A250D

Graphs

-60

-70 0.00

0.

05

^

Ŷ

60

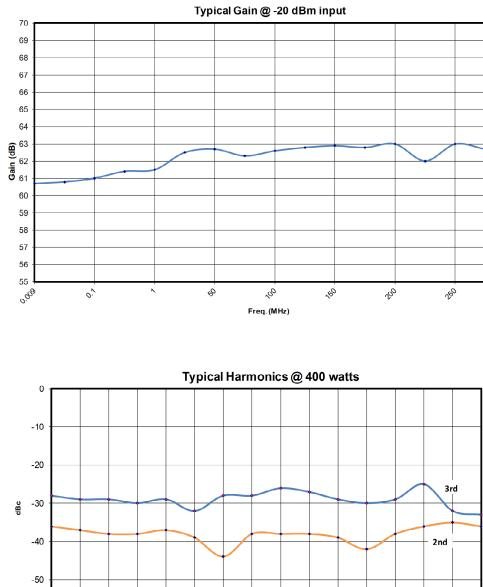
15

,00

Freq. (MHz)

001

- 500 watts CW 10kHz-250MHz



,2⁵

,60

15

200

225

250

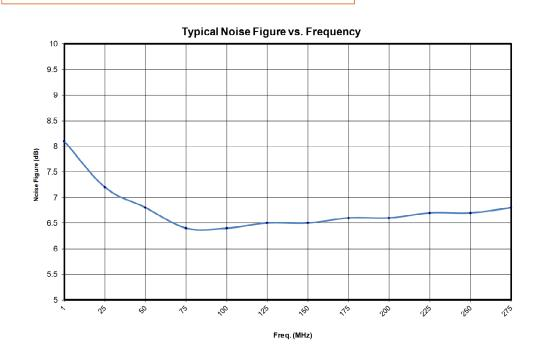
215

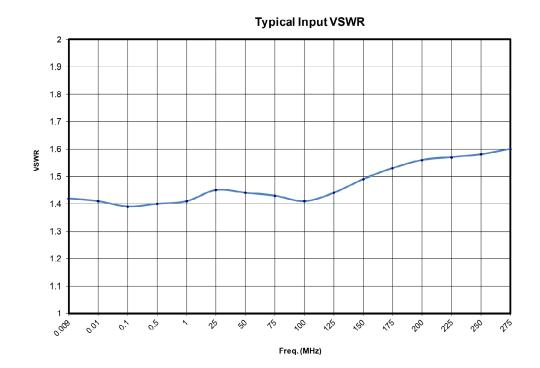
Page 3

500A250D

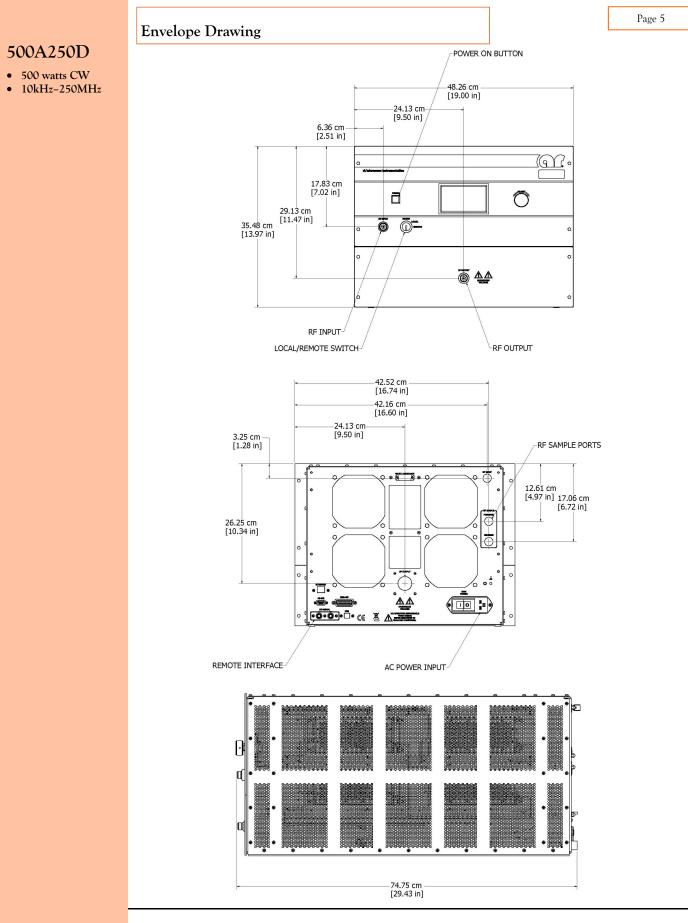
Graphs

500 watts CW 10kHz-250MHz





Page 4



To order AR Products, call 215.723.8181. For an applications engineer call:800.933.8181. Direct to Service call: 215.723.0275 or email: <u>service@arworld.us</u> For Faxing Orders:866.859.0582 (Orders Only Please) <u>info@arworld.us</u> Approved for public release by AR RF/Microwave Instrumentation 07212